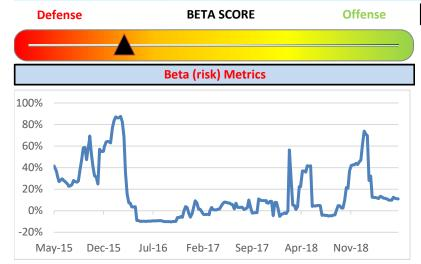
BMO Tactical Balanced ETF Fund Highlights



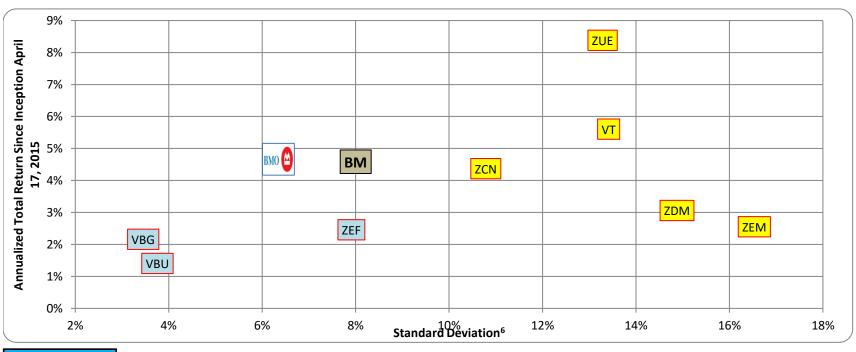
Beta ²	11.0%	11.2%	-0.3%		
Correlation	23.1%	23.2%	-0.1%		
Yield ³	3.21%	3.22%	-0.01%		
ETF Holdings	16	16	0		
Volatility ⁴	6.35%	6.36%	-0.01%		
CAD	1.3437	1.3458	-0.2%		
Performance Metrics					
			Upside/Dow		
Total Return	Net	Gross	Upside/Dov	wn	

Performance Metrics					
Total Return	Net	Gross	Upside/Downside		
YTD	4.42%	5.16%	Upside	36%	
Prev. Month	-0.16%	0.00%	Downside	32%	
Prev. Quarter	-0.20%	0.28%	Months Up	32	
Prev. Year	0.77%	2.69%	Months Dn	17	
Annualized SI	2.74%	4.66%			
Sharpe Ratio	0.73				

Market Strategy (Risk Management)

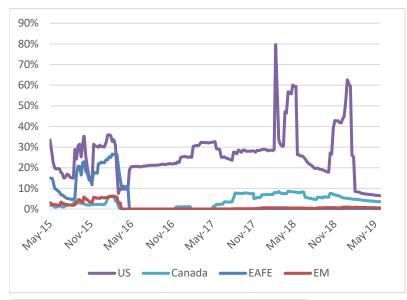
DEFENSE: The current beta is 11.0% vs. the benchmark of 55.5% down from 11.2% last week. In our view of the world, the global equity markets are easily 5-10% lower still before they can go higher. We are heading for a recession and the question is will the trade wars make it deeper and longer. The credit cycle has peaked. We saw a hint of it in Canadian bank earnings this week. the notion of the Fed cutting rates while at full employment is ludicrous yet becoming part of the current zeitgeist. It appears the Fed PUT is now backed by the White House PUT, facilitated by the Twitter PUT. When the history books are written about this part of the history of the world many will laugh and cry at the same time. If you don't like the last tick, Tweet something to boost it and the algos will follow. What we've seen in the tape over the past few months is the global bond market telling us a recession is coming and the global stock market excited about more liquidity and stimulus. Liquidity and Stimulus is LEVERAGE. Welcome

Top Holdings				
Ticker	Name	Position		
ZST	BMO Ultra Short-Term Bond ETF	42.6%		
EMLC	VanEck Vectors J.P. Morgan EM Local Currency Bond ETF	11.8%		
BWZ	SPDR Bloomberg Barclays Short Term International Treasury E	9.5%		
TLT	iShares 20+ Year Treasury Bond ETF	7.6%		
FLOT	iShares Floating Rate Bond ETF	7.1%		
ZPR	BMO Laddered Preferred Share Index ETF	5.6%		
ZGD	BMO Equal Weight Global Gold Index ETF	2.2%		
AMLP	Alerian MLP ETF	1.9%		
ZPH	BMO US Put Write Hedged to CAD ETF	1.8%		
ZPW	BMO US Put Write ETF	1.5%		
ZWU	BMO Covered Call Utilities ETF	1.4%		
ZWC	BMO Canadian High Dividend Covered Call ETF	1.2%		
GLD	SPDR Gold Shares	0.7%		
ZUP	BMO US Preferred Share Index ETF	0.6%		
GDX	VanEck Vectors Gold Miners ETF	0.5%		
ZRR	BMO Real Return Bond Index ETF	0.5%		
Total		96.5%		



Tactical Asset Allocation

Equity	US	Canada	EAFE	EM
05/24/19	6.5%	3.5%	0.1%	0.6%
05/17/19	6.6%	3.6%	0.1%	0.6%
Change	-0.1%	0.0%	0.0%	0.0%



Sector	05/24/19	05/17/19	Change
Financials	0.51%	0.52%	0.0%
Energy	3.31%	3.36%	-0.1%
Health Care	0.56%	0.58%	0.0%
Technology	0.60%	0.61%	0.0%
Industrials	0.38%	0.39%	0.0%
Discretionary	0.63%	0.65%	0.0%
Real Estate	9.55%	9.57%	0.0%
Staples	0.16%	0.17%	0.0%
Telecom	0.51%	0.51%	0.0%
Utilities	0.73%	0.73%	0.0%
Materials	3.17%	3.23%	-0.1%
Government	29.87%	29.83%	0.0%
Corporate	49.18%	49.39%	-0.2%
C\$ Cash	27.63%	27.38%	0.2%
U\$ Cash	-24.10%	-24.25%	0.2%
Preferred	6.19%	6.25%	-0.1%
Commodity	0.65%	0.65%	0.0%

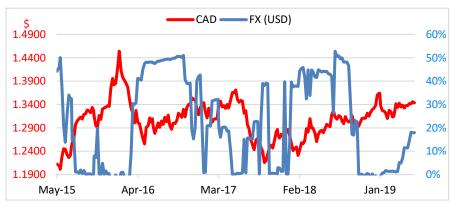
Bonds	Corp.	Govt.	Pref.	Cash	Duration
05/24/19	49.2%	29.9%	6.2%	3.5%	3.32
05/17/19	49.4%	29.8%	6.2%	3.1%	3.30
Change	-0.2%	0.0%	-0.1%	0.4%	0.01

Equity Country/Sector Allocation & Trades

We are not concerned about a new bull market developing. The markets are excited about a trade resolution and a dovish Fed. Nevertheless, the global economy continues to slow and the lagged impact of tighter policy will likely have negative impacts for growth. The global economy is only growing based on leverage and easy money. In the long run, we are seeing huge misallocation of capital and the credit bubble that's building will likely end badly. China may be at the front of that wave with the credit risk of the S&P 500 flirting with the biggest credit bubble in history. To say we are a growth skeptic would be an understatement. For the next several years, tactical asset allocation may be our only real return possibility. Europe is cheap because it's a house of cards with its strongest economy, Germany, basically in a recession. EM is cheap because it's leveraged to Europe. The US is overvalued because it's the only economy that's working, but that's been 100% leverage for the past decade with free money, which is coming to an end--especially with the political shift to the LEFT that

could leak in more inflation than the debt load can handle Currency Strategy & Trades

We have moved our U\$ target over the next year to 76-70 cents with a bias towards the ALL-TIME low of 62 cents by the time the global recession plays out. Twin deficits and stupidity in Ottawa are the catalysts along with world energy prices collapsing in the downturn. We look to build US\$ exposure towards 50% of the portfolio in the coming months. That would push the beta of the portfolio to negative levels where we hope to have positive returns as the bear plays out.



Fixed-Income/Commodity Allocation & Trades

The most important consideration in our fixed-income portfolio is interest-rate sensitivity versus the benchmark of 6.21. The duration of the portfolio is 3.32 up 0.01 last week. The idea that the FOMC will have to cut rates with the unemployment rate below 4% is a gross mispricing of risks. That said, it underscores how fragile the global economy is with the real yield on the entire world of fixed income negative and we cannot normalize. Worse yet, the 2020 US election will see the Democrats looking to spend bags of money as the DEBT troubles escalate. You would think that would all be bearish for bonds yet the long end of the curve is anchored. Gold should still provide a stable store of value and makes sense to own during periods of weakness. We will be accumulating more exposure here too.

This communication is intended for information purposes only. This update has been prepared by ETF Capital Management, the portfolio manager of BMO Tactical Balanced ETF Fund and represents their assessment at the time of publication. The views are subject to change without notice as markets change over time. The information contained herein is not, and should not be construed as, investment advice to any party. Investments should be evaluated relative to the individual's investment objectives and professional advice should be obtained with respect to any circumstance. The statistics provided in this presentation are based on information believed to be reliable, but BMO Investments Inc. cannot guarantee they are accurate or complete. BMO Global Asset Management is a brand name that comprises BMO Asset Management Inc., BMO Investments Inc., BMO Asset Management Inc. and BMO's specialized investment management firms. BMO Mutual Funds are offered by BMO Investments Inc., a financial services firm and separate legal entity from the Bank of Montreal. Commissions, management fees and expenses may be associated with mutual fund investments. Please read the prospectus before investing. Mutual funds are not guaranteed, their values change frequently and past performance may not be repeated.

1 Benchmark is the return of the targeted portfolio 60% global equities and 40% global bonds hedged to Canadian dollars; 2 Beta is a measure of how a fund responds to moves in the broader market. A beta of greater than 1.0 suggests that the fund is more volatile than the market, while a beta of less than 1.0 suggests that the fund is less volatile. 3 Yield is the most recent income received by the fund in the form of dividends, interest and other income annualized based on the payment frequency, divided by the current market value of the fund's investments. 4 Volatility is the annualized standard deviation which is a measure of risk. 5 Upside/Downside is a statistical measure of how much of the fund performance a manager captured during upmarkets or down-markets. Typically, an investor would prefer a higher upside capture and lower downside capture. The time period presented is since inception. 6 Standard Deviation is a measure of risk that calculates the variation of a fund's performance around its average over a specific time period.

"BMO (M-bar roundel)" is a registered trade-mark of Bank of Montreal, used under licence. ETF Capital Management is a registered trade name of Quintessence Wealth, a Portfolio Manager, Investment Fund Manager and Exempt Market Dealer registered with the Canadian Securities Administrators.