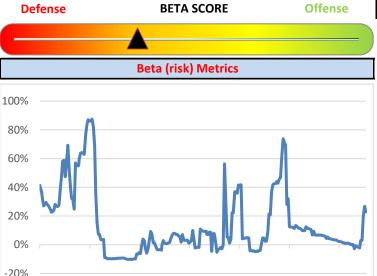
BMO Tactical Balanced ETF Fund Highlights

May-18

Feb-19

Nov-19



Aug-17

As of: Mar 27 2020	03/27/20	03/20/20	Change	
FX (USD)	14.9%	2.7%	12.1%	
Beta ²	22.9%	26.7%	-3.8%	
Correlation	61.0%	75.7%	-14.7%	
Yield ³	3.13%	3.36%	-0.23%	
ETF Holdings	13	16	-3	
Volatility ⁴	6.79%	6.56%	0.23%	
CAD	1.3985	1.4366	-2.7%	

Nov-16

May-15

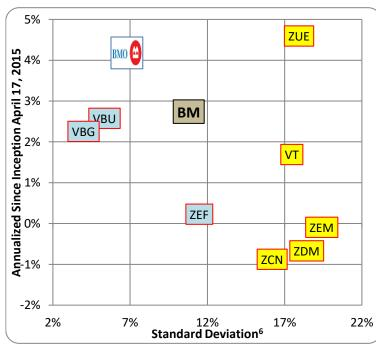
Feb-16

CAD	1.3985	1.4366	-2./%		
Performance Metrics					
Total Return	Net	Gross	Up/Downside ⁵		
YTD	-1.62%	-1.17%	Upside	27%	
Prev. Month	-3.21%	-3.05%	Down	21%	
Prev. Quarter	-1.99%	-1.51%	Mths Up	39	
Prev. Year	-0.28%	1.64%	Mths Dn	19	
Annualized SI	2.26%	4.18%			
Sharpe Ratio	0.62				

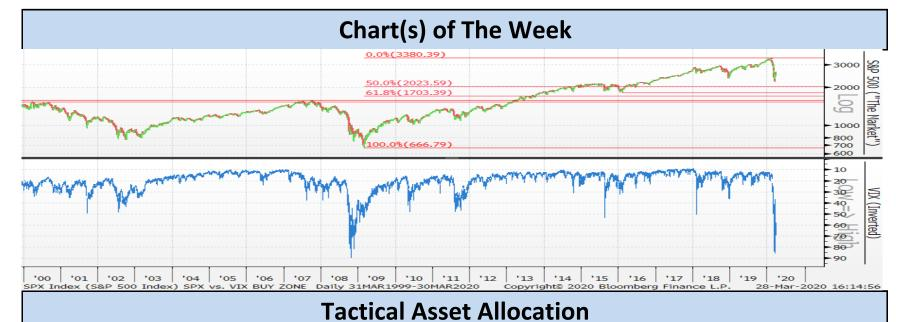
Market Strategy (Risk Management)

DEFENSE: The current beta is 22.9% vs. the benchmark of 61.5% down from 26.7% last week. The snapback rally last week was similar to the wishful thinking rally in the days following TARP passage in 2008. The hit to earnings\economy in the coming quarters are what matter from an investment standpoint. Our worst-case scenario for the S&P 500 is \$90 EPS and a 12x multiple = 1080. OK not really, it's \$60 at an 11x multiple or a return to the 2009 low of 666. FOLKS, this is the worst economic crisis since the 1930s and the US civil war. So excuse me for the reality check. If you could tell me when the viral meds and vaccine will be ready, we could have a better sense of the shock to come. But we DO NOT know, though we DO know, there will be one and it might be next week, next month or next year, and that's why you can't go to all cash and try to time this thing being all in or out. We can say, the lower it goes, the more violent the snapback will be-we saw that last week. Technically (chart 2), the 2000/2007 (1550-1575) highs are reasonable longer term support levels if uncertainty last more than a few more weeks and they don't flatten the curve soon. A 16x on \$120 = 1920 (our minimum target) before the BUY list comes out and we go back towards benchmark risk levels. But it's more likely 16x on \$90 or 12x \$120 = 1440. The market does not bottom until VIX drops below 40 on a regular basis AND analysts start to discount forward EPS (not even close).

Top Holdings				
Ticker	Name	Position		
ZPAY	BMO Premium Yield ETF	16.5%		
EMLC	VanEck Vectors J.P. Morgan EM Local Currency Bond ETF	13.6%		
BWZ	SPDR Bloomberg Barclays Short Term International Treasury Bond ETF	11.3%		
ZGD	BMO Equal Weight Global Gold Index ETF	5.0%		
ZPR	BMO Laddered Preferred Share Index ETF	3.1%		
GLD	SPDR Gold Shares	1.8%		
XLE	Energy Select Sector SPDR Fund	1.1%		
ZWU	BMO Covered Call Utilities ETF	0.9%		
zwc	BMO Canadian High Dividend Covered Call ETF	0.7%		
AMLP	Alerian MLP ETF	0.5%		
GDX	VanEck Vectors Gold Miners ETF	0.5%		
ZUP	BMO US Preferred Share Index ETF	0.4%		
ZRR	BMO Real Return Bond Index ETF	0.4%		
Total		56.0%		







				ıa	·
Equity	US	Canada	EAFE	EM	
03/27/20	19.6%	4.4%	0.2%	1.3%	
03/20/20	21.7%	4.1%	0.1%	1.2%	
Change	-2.0%	0.3%	0.0%	0.1%	

Govt

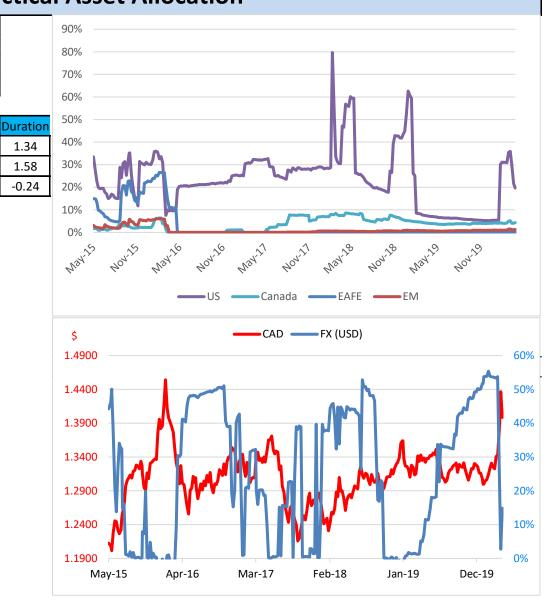
Corp.

Bonds

Cash

Pref.

03/27/20	0.5%	24.9%	3.6%	44.0%
03/20/20	5.5%	26.0%	3.5%	36.2%
Change	-5.0%	-1.2%	0.1%	7.7%
Sector	03/27/20	03/20/20	Change	
Financials	1.25%	1.28%	0.0%	
Energy	2.20%	2.58%	-0.4%	
Health Care	2.90%	3.26%	-0.4%	
Technology	5.53%	5.90%	-0.4%	
Industrials	1.91%	2.13%	-0.2%	
Discretionary	1.78%	2.10%	-0.3%	
Real Estate	0.21%	0.21%	0.0%	
Staples	2.44%	2.52%	-0.1%	
Telecom	1.09%	1.10%	0.0%	
Utilities	0.39%	0.46%	-0.1%	
Materials	5.63%	5.47%	0.2%	
Government	24.89%	26.05%	-1.2%	
Corporate	0.48%	5.51%	-5.0%	
C\$ Cash	76.49%	87.88%	-11.4%	
U\$ Cash	-32.52%	-51.66%	19.1%	
Preferred	3.58%	3.49%	0.1%	
Commodity	1 75%	1 73%	0.0%	



This communication is intended for information purposes only. This update has been prepared by ETF Capital Management, the portfolio manager of BMO Tactical Balanced ETF Fund and represents their assessment at the time of publication. The views are subject to change without notice as markets change over time. The information contained herein is not, and should not be construed as, investment advice to any party. Investments should be evaluated relative to the individual's investment objectives and professional advice should be obtained with respect to any circumstance. The statistics provided in this presentation are based on information believed to be reliable, but BMO Investments Inc. cannot guarantee they are accurate or complete. BMO Global Asset Management is a brand name that comprises BMO Asset Management Inc., BMO Investments Inc., BMO Asset Management Inc. and BMO's specialized investment management firms. BMO Mutual Funds are offered by BMO Investments Inc., a financial services firm and separate legal entity from the Bank of Montreal. Commissions, management fees and expenses may be associated with mutual fund investments. Please read the prospectus before investing. Mutual funds are not guaranteed, their values change frequently and past performance may not be

1 Benchmark is the return of the targeted portfolio 60% global equities and 40% global bonds hedged to Canadian dollars; 2 Beta is a measure of how a fund responds to moves in the broader market. A beta of greater than 1.0 suggests that the fund is more volatile than the market, while a beta of less than 1.0 suggests that the fund is less volatile. 3 Yield is the most recent income received by the fund in the form of dividends, interest and other income annualized based on the payment frequency, divided by the current market value of the fund's investments. 4 Volatility is the annualized standard deviation which is a measure of risk. 5 Upside/Downside is a statistical measure of how much of the fund performance a manager captured during up-markets or downmarkets. Typically, an investor would prefer a higher upside capture and lower downside capture. The time period presented is since inception. 6 Standard Deviation is a measure of risk that calculates the variation of a fund's performance around its average over a specific time period.

e "BMO (M-bar roundel)" is a registered trade-mark of Bank of Montreal, used under license. ETF Capital Management is a registered trade name of Quintessence Wealth, a Portfolio Manager, Investment Fund Manager and Exempt Market Dealer registered with the Canadian Securities Administrators.